#### CALIFORNIA JOINT POWERS RISK MANAGEMENT AUTHORITY

# Small Cities Organized Relief Effort SCORE CJPRMA Services Presentation 11/1/18









### **CJPRMA**

- Membership
- Coverage
- SCORE Facts
- Special Programs
- Services
- Special Event Program
- Encroachment Permits





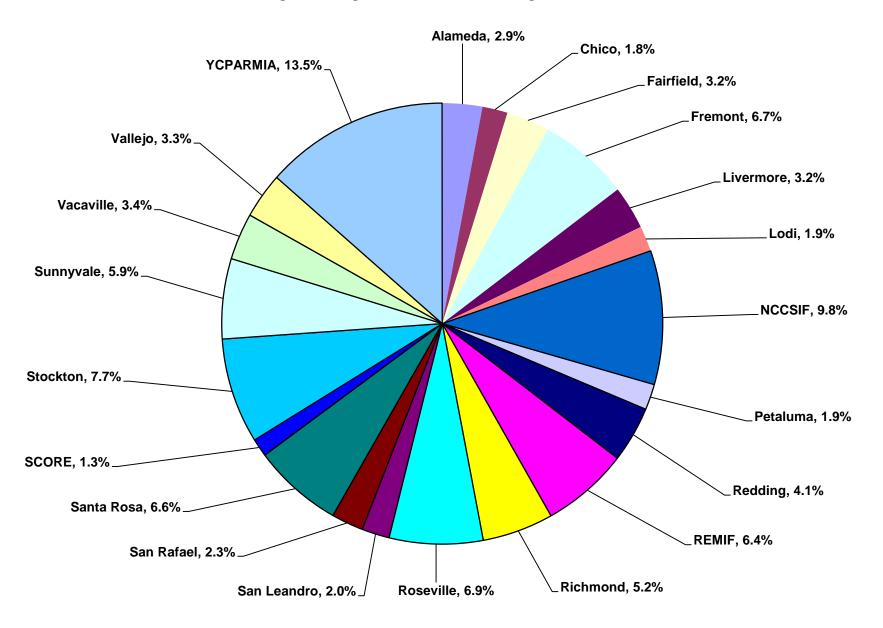
### **CJPRMA Services**

- 16 cities
- 4 primary JPA's
- 1 fire JPA
- 97 member agencies
- 1.6 billion dollars of payroll
- Geographically centered in Northern California





#### Payroll by Member Entity 2017-2018



### CJPRMA Excess Program Structure (18/19)

\$15 million xs of \$25 million	ScorRe Insurance Company
\$20 million xs of \$5 million	Munich Re Insurance
\$5,000,000	CJPRMA Pool Layer C
\$1,000,000	CJPRMA Pool Layer B
\$500,000	SCORE

### **CJPRMA Coverage**

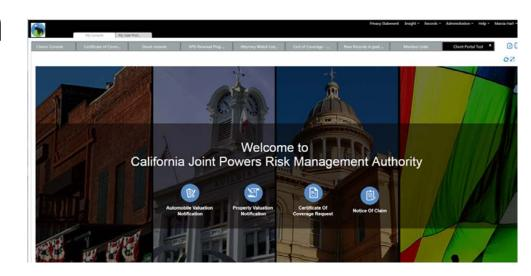
- Property Program/Boiler & Machinery
- Auto Physical Damage
- Pollution Coverage
- Cyber Coverage
- Drone Coverage/Hull & Liability





### **CJPRMA Services**

- RMIS Services
- Electronic COC Processing
- Training
- Consultation







# CJPRMA Special Events Endorsement

- Retained Limit of \$25,000
- Definition of Special Event
- Indemnity and hold harmless agreement





## CJPRMA Special Event Coverage

Special Event Program–JD Fullweiler



### **Special Event Best Practice**

- Contractual risk transfer
- Special event coverage/alcohol endorsement
- Licensed to serve alcohol
- Outdoor events pre event inspection
- Vehicle operations






### **Case Study**













### **Encroachment Permits**

- City of San Leandro
- PG&E and contractor
- Traffic Control Plan
- Encroachment language





### **Training Opportunities**

- Police Liability
- Fire Services
- CJPRMA University
- CSRMA/CJPRMA Training
- Contractual Risk Transfer





### **Questions?**







